•		




THIS DEVICE IS NOT RESS.

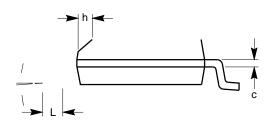


_ _ _ _

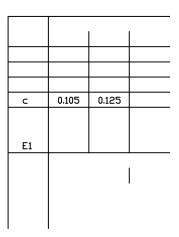
E1 E

PIN # 1 —— IDENTIFICATION





DATE 22 SEP 2020



RECOMMENDED MOUNTING FOOTPRINT

GENERIC MARKING DIAGRAM*



XXXX = Specific Device Code A = Assembly Location

Y = Year W = Work Week ■ = Pb-Free Package

(Note: Microdot may be in either location)

*This information is generic. Please refer to device data sheet for actual part marking. Pb–Free indicator, "G" or microdot "•", may or may not be present. Some products may not follow the Generic Marking.



TSSOP8, 4.4x3.0, 0.65P CASE 948AL ISSUE A

DATE 20 MAY 2022

3. DIMENSION 6 DOES NOT INCLUDE DAMBAR PROTRUSI

TOP VIEW

	MILLIMETERS			
DIM	MIN.	N□M.		
Α			1.20	
A1	0.05		0.15	
A2				
b	0.19		0.30	
C				
D	2.90		3.10	
Ε	6.3			
E1	4.30		4.50	
e				
		_		
θ				

