



1.0 A, 100 V, SOD-123FL Package

B 1, 100% F, 3 %,

# MBR1H100SFT3G, NRVB1H100SFT3G

#### **MAXIMUM RATINGS**

Rating	Symbol	Value	Unit
Peak Repetitive Reverse Voltage Working Peak Reverse Voltage DC Blocking Voltage	$V_{RRM}$ $V_{RWM}$		

# MBR1H100SFT3G, NRVB1H100SFT3G

#### TYPICAL CHARACTERISTICS

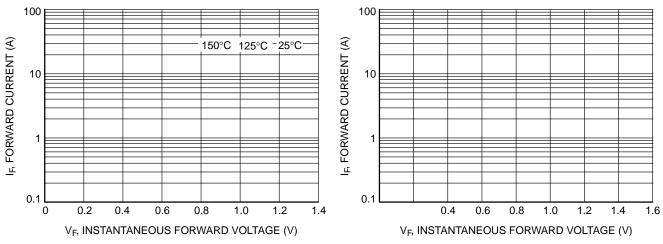
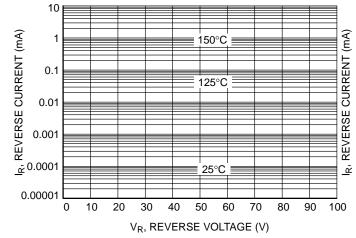
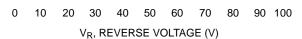


Figure 1. Typical Forward Voltage

Figure 2. Maximum Forward Voltage



**Figure 3. Typical Reverse Current** 



**Figure 4. Maximum Reverse Current** 

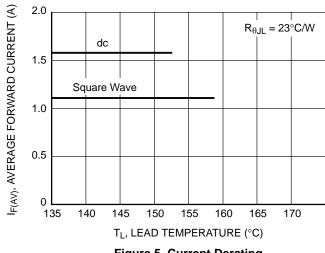
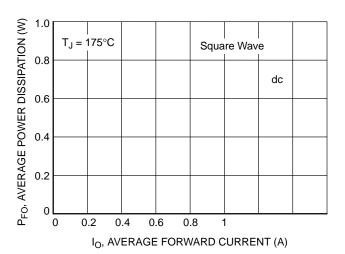


Figure 5. Current Derating



www.onsemi.com

# MBR1H100SFT3G, NRVB1H100SFT3G

# **TYPICAL CHARACTERISTICS**

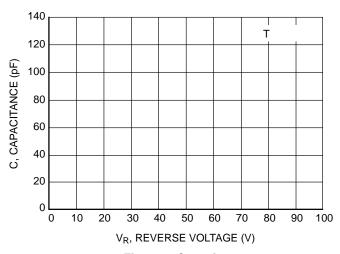



Figure 7. Capacitance

### SOD-123-2 1.65x2.70x0.90 CASE 498 ISSUE E

DATE 22 AUG 2023



XXX = Specific Device Code

M = Date Code

■ = Pb

