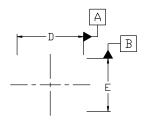


SC ï88FL / MCPH6 CASE 419AS ISSUE A

DATE 28 SEP 2022



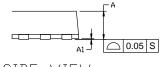
NOTES:

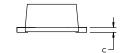
- 1. NO INDUSTRY STANDARD APPLIES TO THIS PACKAGE.
- 2. ALL DIMENSIONS ARE IN MILLIMETERS.
- 3. DIMENSIONS ARE EXCLUSIVE OF BURRS, MOLD FLASH AND THE BAR PROTRUSIONS.

DIM	MILLIMETERS		
	MIN.	N□M.	MAX.
Α	0.80	0.85	0.90
A1	0.00		0.02
b	0.25	0.30	0.40
C	0.12	0.15	0.25
D	1.94	2.00	2.06
Е	1.54	1.60	1.66
He	2.05	2.10	2.15
L	0.19	0.25	0.31
L1	0.00	0.07	0.12

⊕ 0.1M A

TOP VIEW





SIDE VIEW

FRONT VIEW



BOTTOM VIEW

GENERIC MARKING DIAGRAM*



XXX = Specific Device Code

M = Date Code ■ Pb ïFree Package

(Note: Microdot may be in either location)

*This information is generic. Please refer to device data sheet for actual part marking. Pb iFree indicator, "G" or microdot "•", may or may not be present. Some products may not follow the Generic Marking.