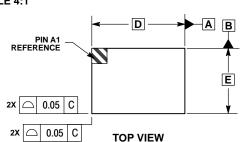


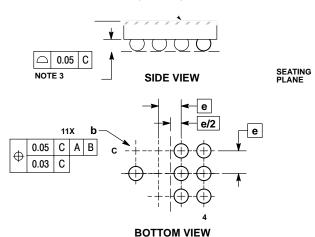


WLCSP11, 2.05x1.44 CASE 567BN **ISSUE O**

DATE 26 JUL 2010



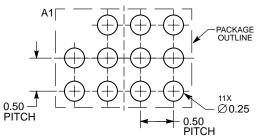
OptiGuard Option



- NOTES: 1. DIMENSIONING AND TOLERANCING PER ASME Y14.5M, 1994.
- 2. CONTROLLING DIMENSION: MILLIMETERS.
 3. COPLANARITY APPLIES TO SPHERICAL CROWNS OF SOLDER BALLS.

	MILLIMETERS	
DIM	MIN	MAX
Α	0.56	0.72
A1		
A2	0.42 REF	
b	0.29	0.35
D	2.05 BSC	
E		
е	0.50 BSC	

RECOMMENDED SOLDERING FOOTPRINT*



DIMENSIONS: MILLIMETERS

DOCUMENT NUMBER: 98AON49822E

> WLCSP11, 2.05X1.44 **DESCRIPTION:**

Electronic versions are uncontrolled except when accessed directly from the Document Repository. Printed versions are uncontrolled except when stamped "CONTROLLED COPY" in red.

PAGE 1 OF 1

^{*}For additional information on our Pb-Free strategy and soldering details, please download the ON Semiconductor Soldering and Mounting Techniques Reference Manual, SOLDERRM/D.